

Cards/Holder - Print on card stock, cut and laminate. Attach velcro to center rectangle of holder and back of cards. Can be folded to have a front and a back. Can be used as a box task or a folder task.

First... Then...



a house of straw.




the straw house down.

Cards/Holder - Print on card stock, cut and laminate. Attach velcro to center rectangle of holder and back of cards. Can be folded to have a front and a back. Can be used as a box task or a folder task.

First...

Then...







the stick house down.

Cards/Holder - Print on card stock, cut and laminate. Attach velcro to center rectangle of holder and back of cards. Can be folded to have a front and a back. Can be used as a box task or a folder task.

First...

Then...






down the chimney.

Cards/Holder – Print on card stock, cut and laminate. Attach velcro to center rectangle of holder and back of cards. Can be folded to have a front and a back. Can be used as a box task or a folder task.

First... The







Page 4